



on the remote control  $\protect\ensuremath{\sqrt{}}$  Remote Control – comfortably control the ceiling hood with a

- $\sqrt{\,}$  Efficient Drive Motor Quiet and energy-efficient hood motor for a calmer kitchen.
- $\sqrt{\,}$  Intensive speed setting: increases the extraction rate when the steam gets intense









### Ontional accessories

Z52JCC1N6 Clean Air Plus recirc. kit external inox Z52JCC1W6 Clean Air Plus recirc.kit external white Z52JCD0N0 Long Life recirc. kit external inox Z52JCD0W0 Long Life recirc. kit external white Z53XXB1X6 Clean Air Plus odor filter (replacement)

### Feature

### Technical Data

Typology : Island/Ceilling Approval certificates : CE, VDE

Length of electrical supply cord : 130  $\,$  cm

Required niche size for installation (HxWxD) : 299mm x 888.0mm x

487mm mm

Minimum distance above an electric hob : 650 mm Minimum distance above a gas hob : 650 mm

Net weight : 24.254 kg Type of control : Electronic

Number of speed settings : 3-stage + 2 intensive Maximum output air extraction : 459  $\,$  m³/h Boost position output recirculating : 565.0  $\,$  m³/h Maximum output recirculating air : 422  $\,$  m³/h Boost position air extraction : 798  $\,$  m³/h

Number of lights (Stck) : 4 Noise level : 56 dB

Diameter of air outlet : 150  $\,$  mm  $\,$ 

Grease filter material: Washable stainless steel

EAN code: 4242004235705 Connection rating: 174 W Voltage: 220-240 V Frequency: 50; 60 Hz Plug type: GB plug Installation type: Island





### Features

### Key performance features:

- Energy Efficiency Class: A (at a range of energy efficiency classes from A+++ to D)
- Extraction rate according to EN 61591 Ø 15 cm: max. Normal use 458 m<sup>3</sup>/h Intensive 798 m<sup>3</sup>/h
- Noise max. Normal Level: Noise, max. speed in normal us: 56 dB dB\*

### Special features

- Hob-Hood control (with Wi-Fi enabled hob)
- Remote Monitoring and Control for connected home appliances and operation via smartphone or tablet (only in countries where Home Connect service is available)
- The Home Connect functionality can be extended by integrating numerous applications from external cooperation partners (partnerships)
- Voice Control enabled via popular voice assistants (only in countries where this service is available)
- Interval function: available via Home Connect
- Silence function: available via Home Connect

# Features

- 3 power levels and 2 intensive settings
- Infrared remote control
- LED display
- Twin channel high performance fan motor
- Efficient BLDC technology
- 4 x 3W LED lights
- softLight with dimmer function
- Interval operation
- Automatic after running (Automatic after running (10 minutes))
- Automatic intensive revert (6mins)
- 2 metal grease filter cassettes
- Saturation indicator for metal and charcoal filter
- easy to clean Inner frame
- Rim ventilation

# Design

- Installation: Ceiling
- Rotatable motor: possible to position the air outlet on all four sides
- Stainless steel filter cover, metal grease filter
- Electronic controls

### Performance/technical information

- Suitable for ducted extraction and recirculation
- For recirculated extraction CleanAir recirculating kit (accessory)
  needed
- Extraction rate according to EN 61591 max. 798 m³/h
- Noise level according to EN 60704-3 and EN 60704-2-13 at max. normal use exhaust air: 56 dB(A) re 1 pW
- Noise level according to EN 60704-3 and EN 60704-2-13 exhaust air:

Max. normal use: 56 dB(A) re 1 pW Intensive: 68 dB(A) re 1 pW

- Noise level according to EN 60704-3 and EN 60704-2-13 at maximum normal setting: extraction rate: 56 dB (A) re 1pW
- With the Clean Air Plus recirculation kit (available as optional accessory) your appliances reaches:
   Extraction rate in recirculation mode:

Max. normal use: 422 m<sup>3</sup>/h

Intensive: 565 m<sup>3</sup>/h

Noise level in recirculation mode with Clean Air Plus odor filter :

Max. normal use: 63 dB(A) re 1 pW Intensive: 69 dB(A) re 1 pW

• Power rating: 174 W

• Light Intensity: 659 lux

• Colour Temperature: 3500 K

• Electrical cable length 1.3 m

- Diameter pipe Ø 150 mm (Ø 150 mm enclosed)
- Dimensions exhaust air (HxWxD): 300-300 x 900 x 500 mm
- Blower Efficiency Class: A\*
- Lighting Efficiency Class: A\*
- Grease Filtering Efficiency Class: E\*
- Average Energy Consumption: 34 kWh/year\*

### Optional accessories

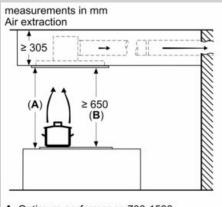
- Recirculating kit Z50XXP0X0
- \* In accordance with the EU-Regulation No 65/2014



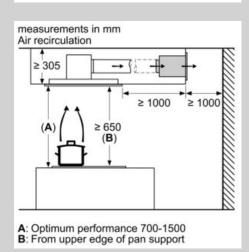
# Dimensioned drawings

# The fan outlet can be turned in all four directions 340 72 299 59 67 886 900

measurements in mm



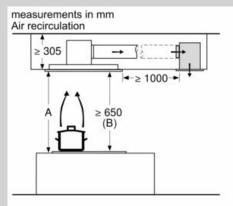
A: Optimum performance 700-1500 B: From upper edge of pan support



16-50 888\*<sup>3</sup>
487<sup>1</sup>
3

Never fit directly onto plasterboard or similar lightweight construction materials of the suspended ceiling. A suitable substructure is required that is securely fixed to the concrete ceiling.

measurements in mm



A: Optimum performance 700-1500 B: From upper edge of pan support