

Product information sheet SUBLINE 350/150-U

Item no. 523746

Benefits



- Maximum bowl size provided by the very best in production and mounting technology
- Undermount bowl for solid surface worktops
- Timelessly elegant, contoured bowl design
- Entire system for a wide variety of plans featuring large and small bowls
- Elegant and hygienic: the covered C-overflow and InFino strainer system
- Ceramic for easy care

Colours



Available colours: black basalt crystal white gloss magnolia gloss

Ceramic PuraPlus basalt

- Cut out size: 515 x 386 x R15

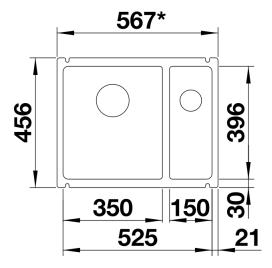
Left hand bowl only
Please note:
Minimum depth of worktop 25 mm

*Cut out cabinet wall, if required.

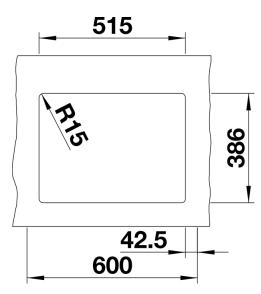
Scope of supply

- Waste fitting with space-saving pipe
- two 3 1/2" InFino basket strainer
- $\frac{1}{2}$ bowl non close

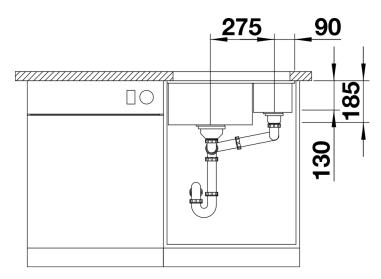
Details



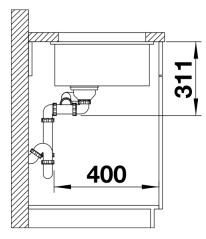
Top view







Front view



Side view